Publish WhatYouFund

The Global Campaign for Aid Transparency

Metrics Matter

How USAID counts "local" will have a big impact on funding for local partners

Wednesday 1st March, 2023

1. Introduction – USAID's pledges

At least 25% of USAID assistance will go directly to local partners by 2025

By 2030 local communities will have a leading role in 50% of USAID assistance



2. Data and sample

USAID's data published in the International Aid Transparency Initiative (IATI) Standard



▶ 10 Sample countries – disbursement data from 2019-2021:

Sub-Saharan Africa Kenya Liberia Ethiopia

Zambia

South and Central Asia Bangladesh Nepal

MENA

Jordan

Western Hemisphere Guatemala Haiti

Europe and Eurasia Moldova



3. Calculation



$\frac{Funding \ to \ local \ organizations}{Total \ funding \ pool} = 25\%$

3. Calculation



 $\frac{Funding \ to \ local \ organizations}{Total \ funding \ pool} = 25\%$

3. Calculation



$\frac{Funding \ to \ local \ organizations}{Total \ funding \ pool} = 25\%$

6

4. Publish What You Fund and USAID approaches to identify "local" funding



USAID numerator

Organizations are identified as "local" when:

- Headquartered and incorporated in the recipient country
- Either managed and governed by nationals of the recipient country or by non-nationals
- Working sub-nationally, nationally, regionally or internationally

Publish What You Fund numerator

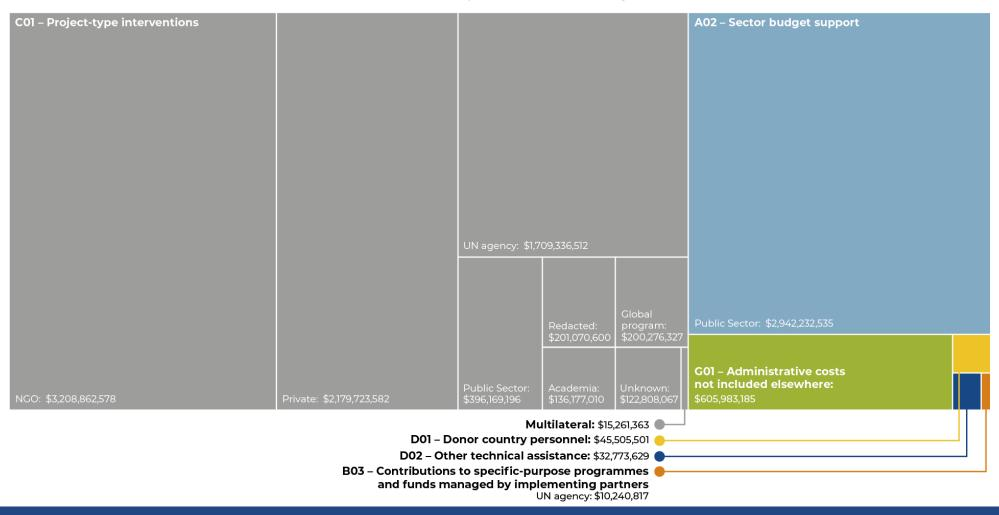
Organizations are identified as "local" when:

- Headquartered and incorporated in the recipient country
- Excluding subsidiaries/brands of international organizations
- Managed and governed by nationals of the recipient countries or by non-nationals from a specific beneficiary group (e.g. refugees)
- Only working sub-nationally or nationally

5. Denominators

USAID aid and implementer types aggregated across 10 countries

Total disbursements to 10 sample countries for fiscal years 2019 to 2021

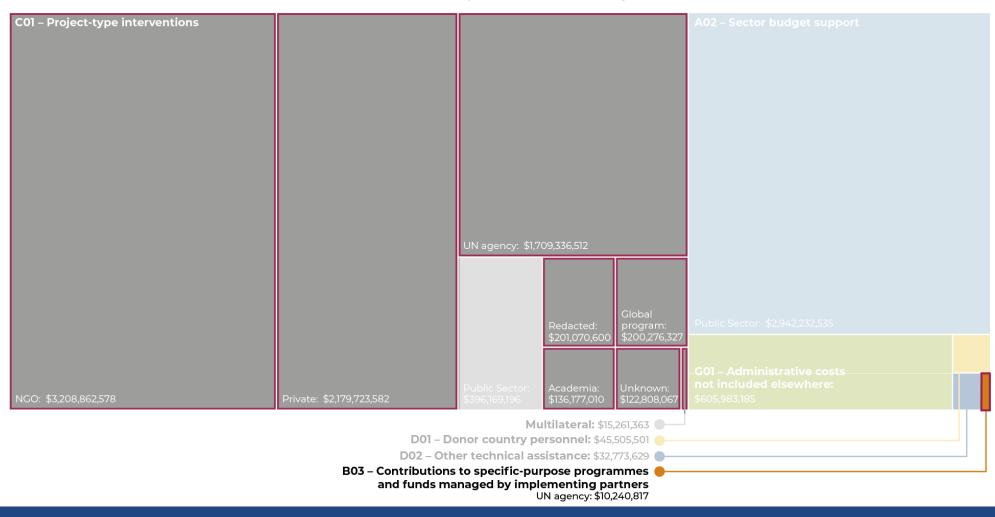




6. Publish What You Fund Denominator

USAID aid and implementer types aggregated across 10 countries

Total disbursements to 10 sample countries for fiscal years 2019 to 2021





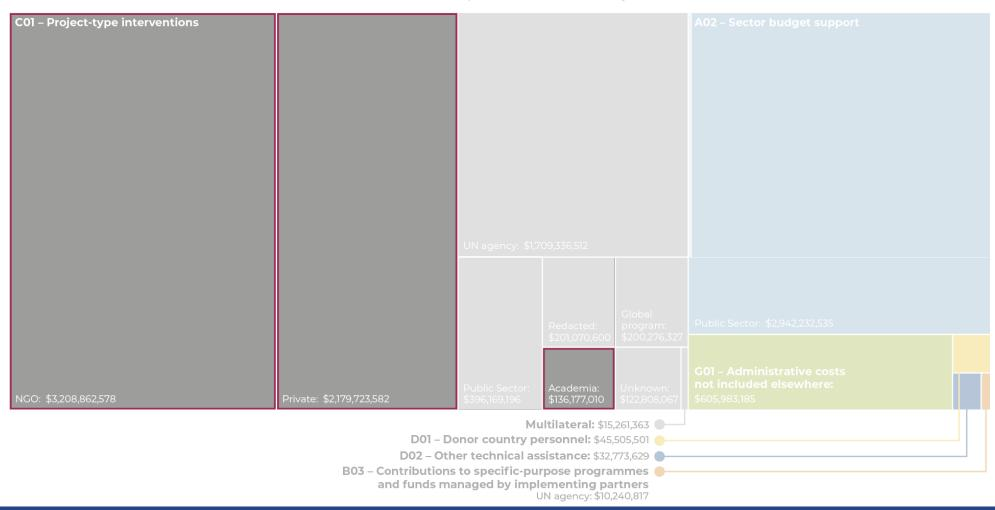
Publish

YouFund

7. USAID Denominator

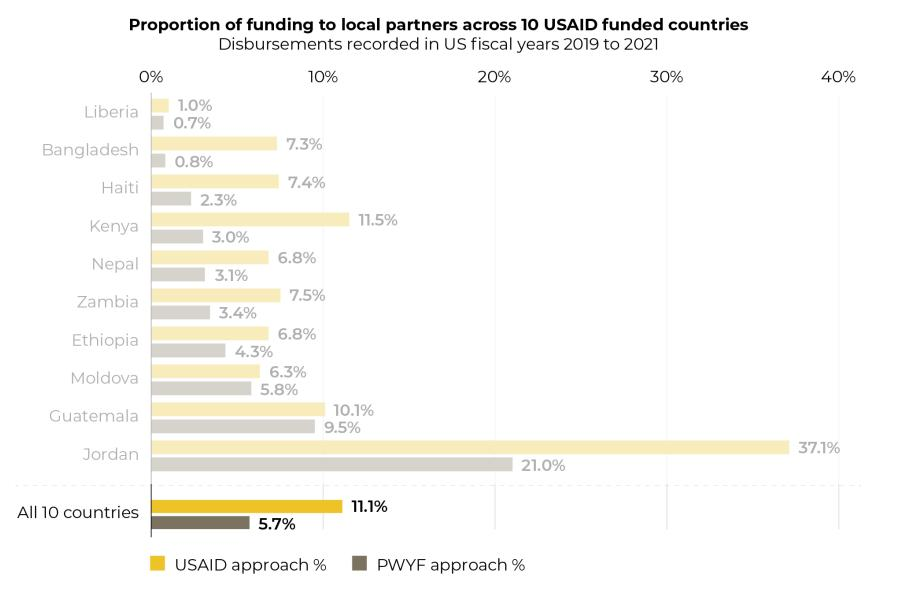
USAID aid and implementer types aggregated across 10 countries

Total disbursements to 10 sample countries for fiscal years 2019 to 2021



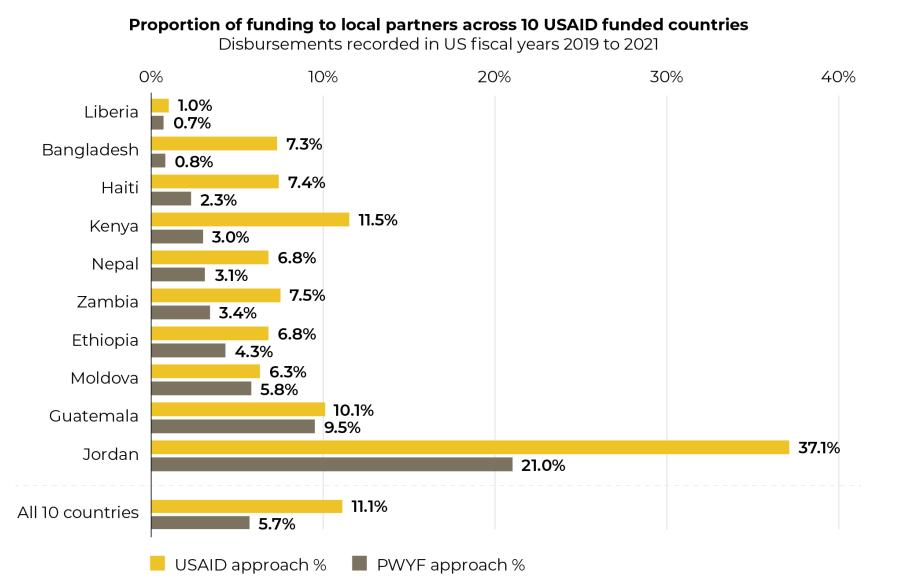


8. Overall results



Publish What YouFund

8. Overall results





9. Funding implications

For the 10 sample countries

- Using our approach for measuring local funding USAID would have needed to channel an additional \$500m per year to local organizations to reach 25%
- Using USAID's approach the shortfall was \$256m
- That is \$244 million per year less that would need to be channeled to local organizations in the 10 sample countries if using USAID's approach.

Total portfolio estimate

Scaled up across all of USAID's country programs an additional \$1.43bn per year would need to be directed to local organizations to reach 25% if using our measurement approach.



10. Dashboard USAID local partner funding dashboard by Elma Jenkins USAID local partner funding dashboard How much funding does USAID channel to local organisations across 10 countries On November 4th 2021 USAID's Administrator Samantha Power set out her vision to make aid more accessible, equitable and responsive. A key part of this vision was an ambitious commitment to the "localization" agenda: by 2025, 25% of USAID's funding will go to local partners. Publish What You Fund has analyzed data from USAID receiver organizations in 10 countries across the years 2019 to 2021. The analysis also takes into consideration which funding flows the target is applied to on as well as the various approaches used by USAID and others to identify a local organization. This dashboard uses data published by USAID in the IATI standard. Publish What You Fund's full report can be accessed here: https://www.publishwhatyoufund.org/download/metrics-matter, STEP ONE: Recipient Country Transaction Type Years filter Use the drop-down filters on the right to filter across countries, US Financial Year 2019-21 (AII) 3 - Disbursement transaction types, years and denominator. Calendar 2019-21 Note: these filters apply to the whole dashboard

0

All

USAID denominator

PWYF denominator

STEP TWO:

n

Compare the approaches to identifying local organization.

USAID numerator	Publish What You Fund numerator
Organizations are identified as "local" when: • Headquartered and incorporated in the recipient country • Either managed and governed by nationals of the recipient country or by non-nationals • Working sub-nationally, nationally, regionally or internationally	 Organizations are identified as "local" when: Headquartered and incorporated in the recipient country Excluding subsidiaries/brands of international organizations Managed and governed by nationals of the recipient countries or by nonnationals from a specific beneficiary group (e.g., refugees) Only working sub-nationally or nationally
al approach filter (the numerator) PWYF approach	Approach colour legend Other PWYF approach



What is being targetted (the denominator)





